

# NVMe Gen-4 Thermal Management: Too Hot To Touch

### **Grace Chen, Phison Electronics**



# **Storage is Getting Hotter**

- Problem
  - With the arrival of PCIe Gen-4, SSD storage is getting hotter
  - Heat management concerns move down from the Data Center to Client and Mobile platforms
- Solution
  - o Going forward, it is essential to also cool the SSD
  - o Passive cooling: Heat Sink
  - o Active cooling: Airflow
- But how hot is too hot?
  - o NAND likes similar temperature ranges as people
  - o 25C = Comfortable
  - 40C = Working hard but still ok
  - o 80C = Shutdown

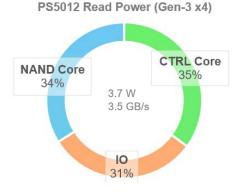


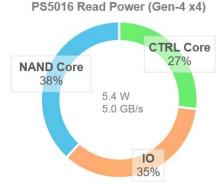
# Does bandwidth impact power?

- The PS5012 and PS5016 are ideal for bandwidth vs power
  - o Same: Architecture, Process, DRAM, NAND
  - o Difference: PCIe Gen-4, Clocks, Bus Speed
- Observations

Flash Memory Summit

- o Strong correlation between performance and power
- Performance increase 47% vs Power increase 44%
- o Process reduction is of limited benefit as it only affects CTRL Core
- Conclusion
  - We can expect full speed Gen-4 x4 to reach M.2 power limit
  - 3.5 GB/s SSD = 3.7W
  - $\circ$  5 GB/s SSD = 5.4W
  - o 7.8 GB/s SSD = 8.25W (M.2 Limit)

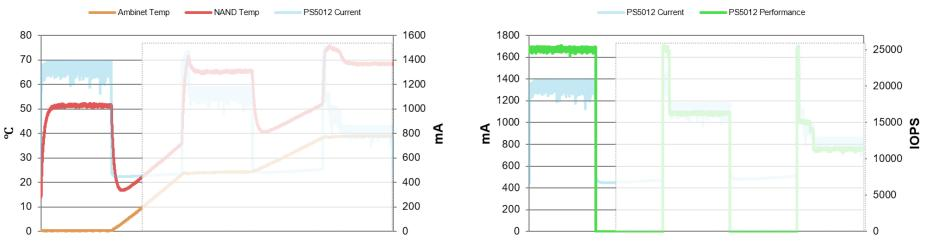






# Does room temp affects an SSD?

- Observations Room at 0C (freezing)
  - NAND that is powered is always +15C above ambient/room temperature
  - o PS5012 @ 3.5 GB/s IO generates 50C heat in the NAND; faster SSD will generate more heat
  - Heating is not instant; it takes ~200 sec to reach steady state



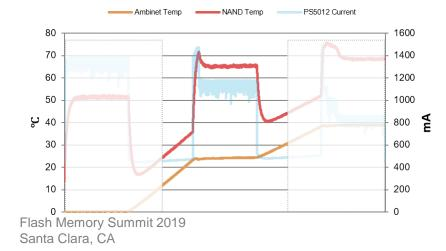
# Does room temp affects an SSD?

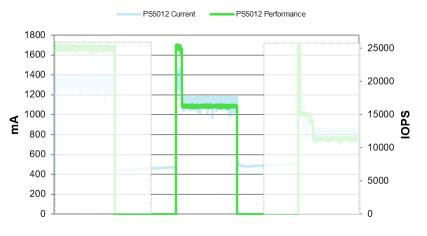
#### • Observations – Room at 25C

Flash Memory Summit

- Room temperature determines the floor, but the energy used still generates +50C of heat
- Thermal throttling triggers to keep the NAND below max operating temperature
- The energy used by NAND is constant, so we reduce the number of operations per second





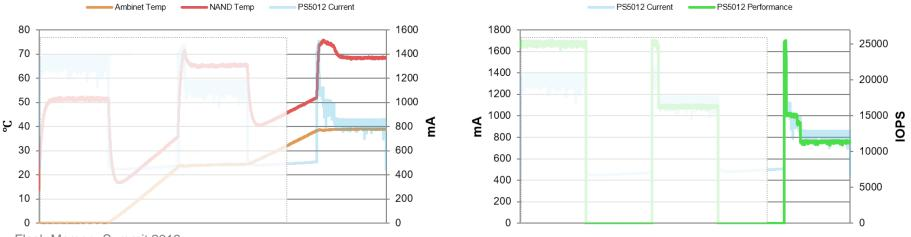




## Does room temp affects an SSD?

#### • Observations – Room at 40C

- The same trend continues with respect to +50C thermal energy added to the floor
- o Due to the higher floor, even more performance throttling is required to stabilize the NAND temperature
- o Thermal throttling activates at the same temperature, but it has to iterate through more steps to reach balance
- The energy output of the NAND is contestant, so we have to reduce ops/sec even more to allow the heat to dissipate out

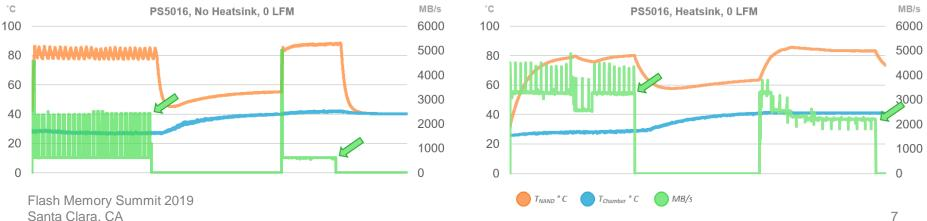




### Do heatsinks and airflow affect an SSD?

#### **Observations – Adding a heatsink** ۲

- As with the PS5012, the room temperature sets the floor and determines the headroom before the SSD has to throttle 0
- Like the PS5012, the Gen-4 x4 SSD throttles to ~2 GB/s when the room is at 25C 0
- ASIC epoxy compound conducts 1 W/mK, static air conducts 0.03 W/mK and aluminum conducts 237 W/mK 0
- Moving the heat away from the NAND faster reduces the amount for throttling needed to maintain NAND temperature 0
- Adding a heatsink alone isn't enough to allow the SSD to operate at full speed 0

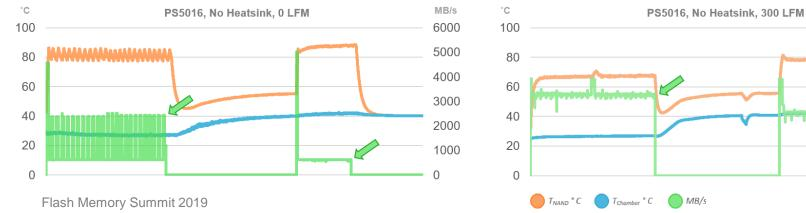




### Do heatsinks and airflow affect an SSD?

### • Observations – Adding airflow

- o Adding moderate airflow has a similar result to adding an aluminum heatsink
- o The test chamber is pre-heating input air to maintain a steady temperature
- o Adding airflow alone isn't enough to allow the SSD to operate at full speed



Santa Clara, CA

MB/s

6000

5000

4000

/ 00

2000

1000

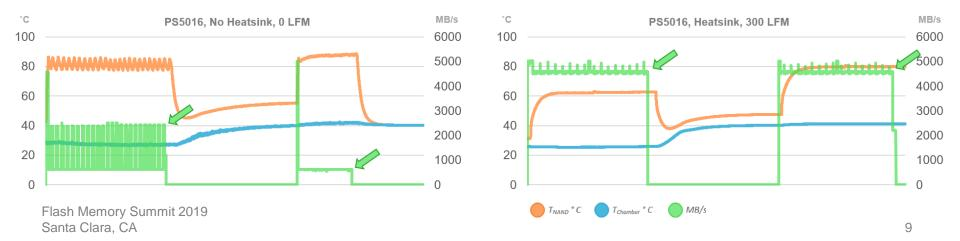
0



### Do heatsinks and airflow affect an SSD?

### • Observations – Adding a heatsink + airflow

- The SSD can run at full speed once a heatsink and moderate airflow are added
- Note that copper has 2x the thermal conductivity of aluminum and could be substituted for airflow
- The cooling solution can trade off: Air Speed, Input Air Temperature, Heatsink Material and Heatsink Size
- o As SSD's go faster and generate more heat, more consideration must be given to the cooling solution







- 1. Power and heat scale with MB/s
- Foundry process reduction can only reduce CTRL Core power (approx. ~5% overall SSD improvement per tech node)
- 3. The room (or case) temperature has a direct impact on the SSD thermal floor
- 4. Heat sinks and airflow can move heat out of the SSD
- 5. As SSD's get faster, more consideration has to be given to cooling





# "PUSHING BOUNDARIES" YOUR PCIe GEN-4 SSD LEADER

## VISIT US AT BOOTH #219!