

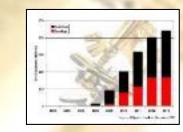
## Where Are We in the Current Flash Cycle?

#### **Jim Handy OBJECTIVE ANALYSIS**

#### **OBJECTIVE ANALYSIS**



#### Profound Analysts







#### **Reports &** Custom Services

**OBJECTIVE ANALYSIS – WWW.OL. DETIVE** ALYSIS.com

## Consulting





#### **OBJECTIVE ANALYSIS** Semiconductor Forecast Accuracy

Year	Forecast	Actual
<u>2008</u>	Zero growth at best	-3%
<u>2009</u>	Growth in the mid teens	-9%
<u>2010</u>	Should approach 30%	32%
2011	Muted revenue growth: 5%	0%
<u>2012</u>	Revenues drop as much as -5%	-2.7%
<u>2013</u>	Revenues increase nearly 10%	4.9%
<u>2014</u>	Revenues up 20%+	9.9%
<u>2015</u>	Revenues up ~10%	-0.2%
<u>2016</u>	Revenues up ~10%	1.1%
<u>2017</u>	Revenues up ~20%	22%
<u>2018</u>	Strong start supports 10+% growth	14%
<u>2019</u>	Semiconductors down -5%	TBD

## Agenda

- Status of Current Cycle
- Emerging Memories
- 3D XPoint/Optane
- China & Trade Wars
- Summary

## Agenda

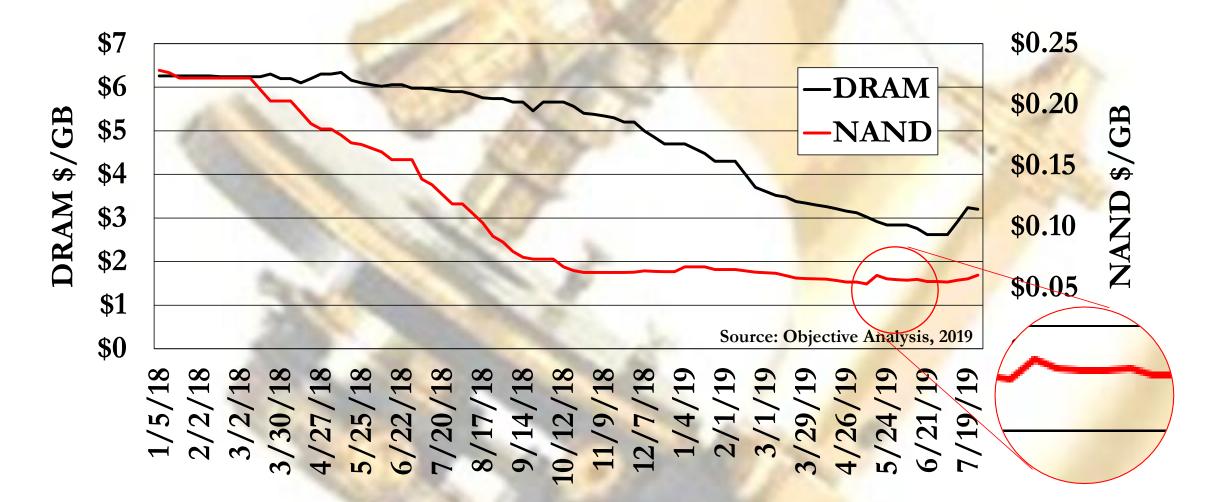
- Status of Current Cycle
- Emerging Memories
- 3D XPoint/Optane
- China & Trade Wars
- Summary

# Where Are We in the Current Flash Cycle?

#### How Collapse Will Evolve

- NAND oversupply
  - Prices plunge to 3D-64 cost: <\$0.08/GB</p>
  - Planar capacity no longer viable
    - Closed or converted to DRAM
- Subsequent DRAM oversupply
  - Some facilities no longer viable
    - Closed or converted to SRAM/NOR/Foundry
- Subsequent other oversupplies

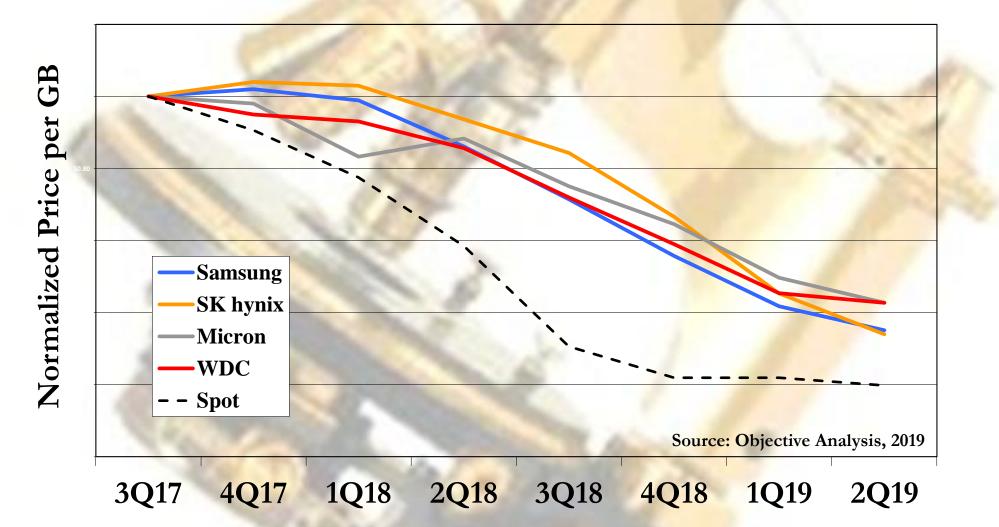
#### NAND & DRAM Spot Prices



#### Learning from Toshiba

- June 15: 13-minute power outage
- Slight spot price impact
- Supplier inventories huge
  - -9-13 weeks
  - -Up from 4-6 weeks
- Material loss <10%</li>

#### NAND Flash Prices Near Bottom



#### Memory's Price Dynamic



#### **Commodity Price Cycle**

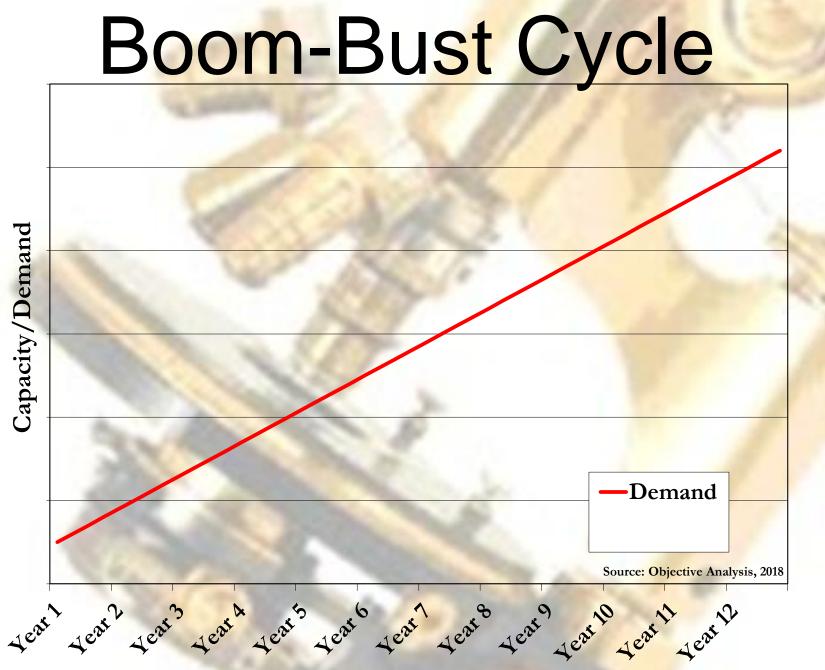
Shortage Prices Stabilize

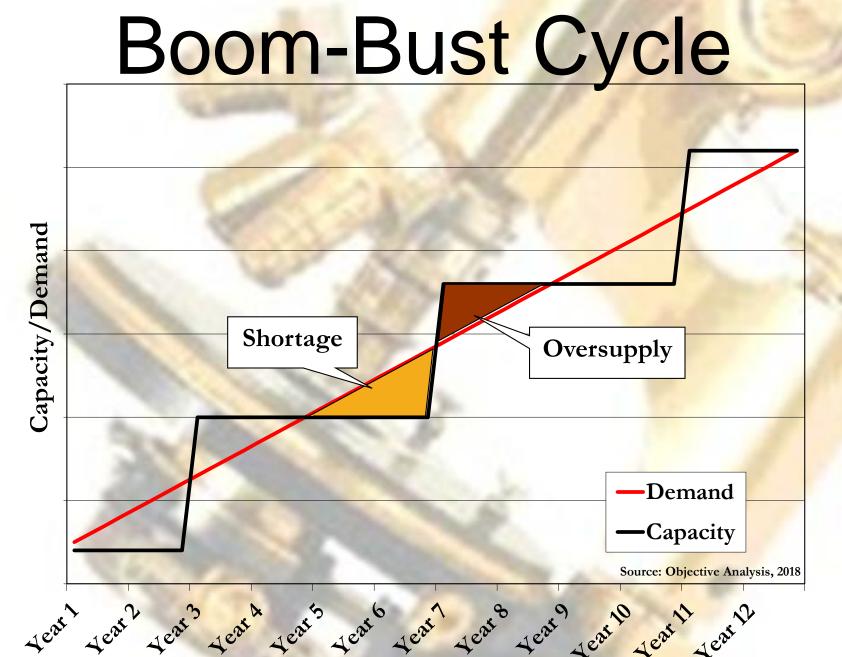
Manufacturers Under Invest

> Manufacturers Over Invest

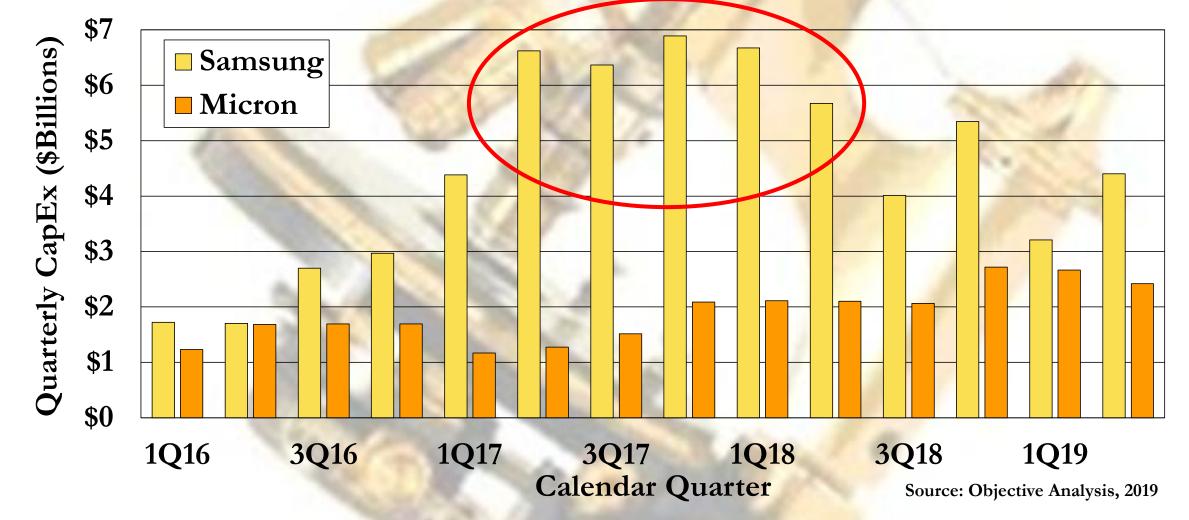
Oversupply Prices Collapse

Source: Objective Analysis, 2019





#### 2017 CapEx Drives 2019 Downturn



#### Outlook

- Prices are approaching cost

   Prices will follow cost until next shortage
- 2019 CapEx cuts imply 2021 shortage
   Oversupply unlikely to end before then
- China's participation may extend down cycle
   More on this shortly

## Agenda

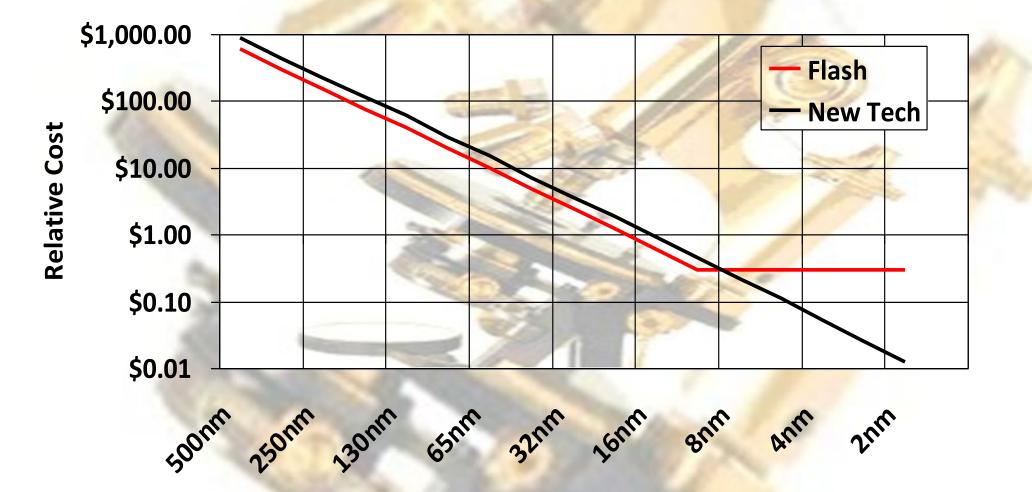
- Status of Current Cycle
- Emerging Memories
- 3D XPoint/Optane
- China & Trade Wars
- Summary

## **Emerging Memory Technologies**

- MRAM: Magnetic RAM
- ReRAM: Resistive RAM
- PCM: Phase-Change Memory (i.e. 3D XPoint)
- FRAM: Ferroelectric RAM
- Etc.

#### All are nonvolatile memories: "NVM"

#### Scaling Limits Help New Memories




**OBJECTIVE ANALYSIS – WWW.OBJECTIVE-ANALYSIS. Process Geometry** 

#### **Neural Networks for Al** R1 V1 $^{12}$ 64Kb Array = 256 sums va of 256 Multiplies EACH! All in a single cycle. R4 V4 =V1\*(1/R1)+V2\*(1/R2)+V3\*(1/R3)+V4\*(1/R4)

## **Emerging Memories Report**

- Emerging Memories Begin to Ramp
  - -In-depth coverage emerging memory market
  - -171 pages, 125 figures, 30 tables
  - -Can be purchased on-line for immediate download



#### https://Objective-Analysis.com/reports/#Emerging

## Agenda


- Status of Current Cycle
- Emerging Memories
- 3D XPoint/Optane
- China & Trade Wars
- Summary

#### What is a Storage Class Memory?

Storage-class memory (SCM) combines the benefits of a solid-state memory, such as high performance and robustness, with the archival capabilities and low-cost of conventional harddisk magnetic storage.

IBM Almaden Research Labs

#### SCM 1960

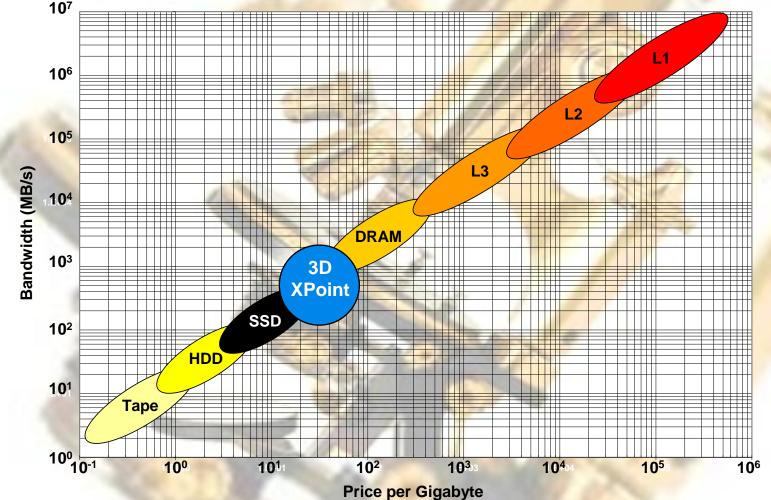


#### **3D XPoint/Optane**

- Sole-sourced part with commodity pricing
- Whole new way to store data
- High-impact architectural change

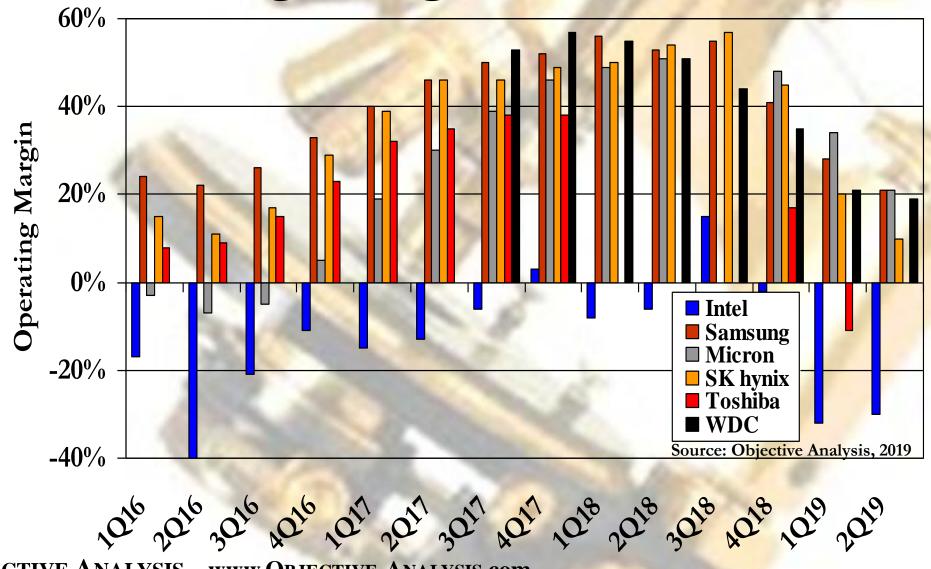



#### **3D XPoint Reduces DRAM Needs**



Source: A Close Look at the Intel/Micron 3D XPoint Memory, Objective Analysis 2015

#### Intel's Ongoing XPoint Losses



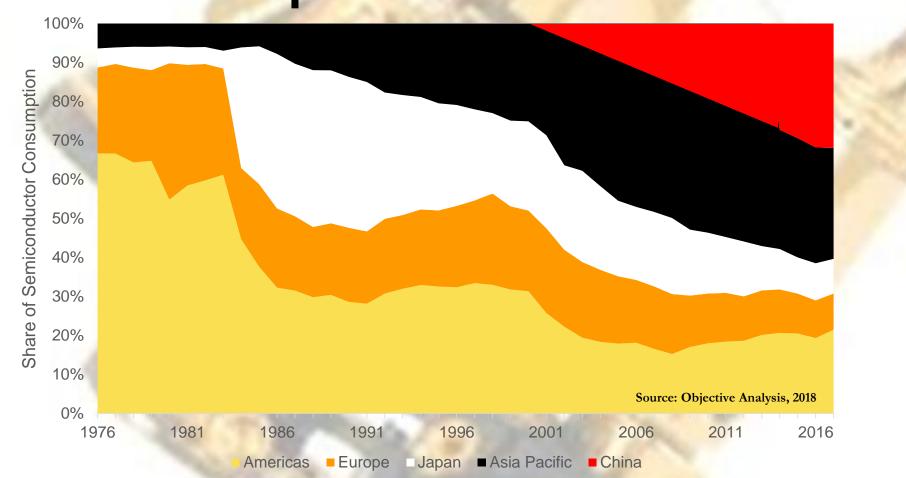


#### There's a Report on That! Intel/Micron 3D XPoint/Optane Update https://Objective-Analysis.com/reports/#XPoint

## Agenda

- Status of Current Cycle
- Emerging Memories
- 3D XPoint/Optane
- China & Trade Wars
- Summary

### \$100 Billion+ of Chip Imports/Year!



**OBJECTIVE ANALYSIS – www.OBJECTIVE-ANALYSIS.com** 

#### "Made In China 2025" Initiative

- Strategy: Achieve self-reliance
- Become a leading manufacturer in
  - Semiconductors
    - 2015: <20% of consumption</li>
    - 2020: 40%
    - 2025: 70%
  - Autonomous vehicles
  - Artificial intelligence
  - Robotics

#### China Has Abundant Cash

CHINA FOREIGN EXCHANGE RESERVES



SOURCE: TRADINGECONOMICS.COM | PEOPLES BANK OF CHINA

#### "Big Fund" Coordinates Financing

- Over \$20 billion in first phase
  - -Subsequent investments could reach \$100B
  - -A leading-edge fab is only ~\$10B
- Big difference from western approach
  - -Centrally controlled vs. competing interests
  - -Pooled fund vs. independent efforts

#### **Two-Element Market Entry**

#### 1. Invest heavily

- Wafer fab cost \$8-10 billion
- Hire talent at inflated salaries
- 2. Go after a commodity
  - OEMs buy from the cheapest vendor
  - Penetration is immediate
  - NAND & DRAM fill the bill

#### All it takes is money!

#### What About IP?

- Home-grown route is slow
- Partnering is faster
  - –Path taken by Japan in the late '70s, Korea in the late '80s, and Taiwan in the middle '90s
  - -Offer very cheap wafers in return for know-how
- Solutions rarely remain confidential
- Patents seldom used to block competition

## China Fabs Moving Ahead

YMTC

JHICC





CXMT



#### **Current Status**


- Tooling incomplete
- YMTC sampling
- Others behind

Trade war!

#### Trade War!

- Proving to be a 2-edged sword

   US companies suffering consequences
   SIA working to get this straightened out
- World economy makes trade wars difficult
   All semi & tool makers are multinationals
- It's worrisome



#### There's a Report on That!

#### **China's Memory Ambitions**

https://Objective-Analysis.com/reports/#China


## Agenda

- Status of Current Cycle
- Emerging Memories
- 3D XPoint/Optane
- China & Trade Wars
- Summary

#### Year-By-Year Outlook

Year	Outlook
2018	Mid-year NAND flash oversupply/collapse
2019	DRAM, then overall semiconductor collapse
2020	Second "Down" year
2021	China's participation extends oversupply
2022	Demand catches up with supply. New shortage creates profits

#### **Moving to New Memories**



**OBJECTIVE ANALYSIS – www.OBJECTIVE-ANALYSIS.com** 

Source: Objective Analysis, 2018

## QUESTIONS?